Lumify 1.8.x DICOM

Conformance Statement

Lumify 1.8.x 000683000000025 Rev A 2018-04-04



© Koninklijke Philips Electronics N.V. 2018 All rights are reserved.



0.1 Revision History

REVISION HISTORY

Description

000683000000025 Rev A (Initial Release)

1 CONFORMANCE STATEMENT OVERVIEW

The Philips Lumify 1.8.x Ultrasound systems implement the necessary DICOM[®] services to download worklists from an information system, save acquired US Images to a network storage device and inform the information system about the work actually done.

Table 1 provides an overview of the supported network services.

| NETWORK SERVICES | | | |
|-------------------------------------|-----------------------|---------------------------|--|
| Networking SOP Classes | User of Service (SCU) | Provider of Service (SCP) | |
| Transfer | | | |
| Ultrasound Image Storage | Yes | No | |
| Ultrasound Multiframe Image Storage | Yes | No | |
| Secondary Capture Image Storage* | Yes | No | |
| Storage Commitment Push Model | Yes | No | |
| Workflow Management | | | |
| Modality Worklist | Yes | No | |
| Modality Performed Procedure Step | Yes | No | |

TABLE 1 NETWORK SERVICES

*Secondary Capture is only used for images acquired of analysis and calcs results pages. It is not configurable.

[®] DICOM is the registered trademark of the National Electrical Manufacturers Association for its standards publications relating to digital communications of medical information.

2 TABLE OF CONTENTS

| 0.1 R | evision History | 2 |
|---------------------|---|------|
| | NFORMANCE STATEMENT OVERVIEW | |
| | BLE OF CONTENTS | |
| | RODUCTIONUDIENCE | |
| | EMARKS | |
| - | nportant Note to the Reader | |
| | EFINITIONS, TERMS AND ABBREVIATIONS | |
| | EFERENCES | |
| | | |
| 4.1 IN | IPLEMENTATION MODEL | 8 |
| 4.1.1 | Application Data Flow | |
| 4.1.2 | Functional Definition of AEs | |
| 4.1.2.1 | Functional Definition of Storage Application Entity | |
| 4.1.2.2 4.1.3 | Functional Definition of Workflow Application Entity | |
| - | Sequencing of Real-World Activities E SPECIFICATIONS | |
| 4.2.1 | Storage Application Entity Specification | |
| 4.2.1.1 | SOP Classes | |
| 4.2.1.2 | Association Establishment Policy | .12 |
| 4.2.1.2.1 | | |
| 4.2.1.2.2 | | |
| 4.2.1.2.3 | | |
| 4.2.1.2.4 | | |
| 4.2.1.3 | Association Initiation Policy | |
| 4.2.1.3.1 | Activity – Store Images and Loops 4.2.1.3.1.1 Description and Sequencing of Activities | |
| | 4.2.1.3.1.1 Description and Sequencing of Activities | |
| | 4.2.1.3.1.3 SOP Specific Conformance for Image SOP Classes | |
| | 4.2.1.3.1.3.1 Image Storage SOP Classes | |
| | 4.2.1.3.1.3.2 SOP Specific Conformance for Storage Commitment Push Modle SOP Class | |
| 4.2.1.4 | Association Acceptance Policy | |
| 4.2.1.4 | Association Acceptance Policy Activity – Receive Storage Commitment Response | |
| 4.2.1.4.1 | 4.2.1.4.1.1 Description and Sequencing of Activities | |
| | 4.2.1.4.1.2 Accepted Presentation Contexts | . 17 |
| | 4.2.1.4.1.3 SOP Specific Conformance for Storage Commitment Push Model SOP Class | . 17 |
| | 4.2.1.4.1.3.1 Storage Commitment Notifications (N-EVENT-REPORT) | . 17 |
| | 4.2.1.4.1.3.2 Storage Commitment Attributes (N-EVENT-REPORT) | . 18 |
| 4.2.2 | Workflow Application Entity Specification | .18 |
| 4.2.2.1 | SOP Classes | |
| 4.2.2.2 | Association Establishment Policy | |
| 4.2.2.2.1 4.2.2.2.2 | General Number of Associations | |
| 4.2.2.2.3 | | |
| 4.2.2.2.4 | | |
| 4.2.2.3 | Association Initiation Policy | |
| 4.2.2.3.1 | Activity – Worklist Update | |
| | 4.2.2.3.1.1 Description and Sequencing of Activities | . 19 |

| | 4.2.2.3.1.2 | Proposed Presentation Contexts | 20 |
|---------------------|--------------------|--|----|
| | 4.2.2.3.1.3 | SOP Specific Conformance for Modality Worklist | |
| 4.2.2.3 | .2 Activity | – Acquire Images | 23 |
| | 4.2.2.3.2.1 | Description and Sequencing of Activities | |
| | 4.2.2.3.2.2 | Proposed Presentation Contexts | |
| | 4.2.2.3.2.3 | SOP Specific Conformance for MPPS | 25 |
| 4.2.2.4 | Associatio | on Acceptance Policy | |
| 4.2.3 | | Application Entity specification | |
| 4.2.3.1 | | S | |
| 4.2.3.2 | | on Establishment Policy | |
| 4.2.3.2 | | I | |
| 4.2.3.2 | | r of Associations | |
| 4.2.3.2 4.2.3.2 | | ronous Nature | 20 |
| 4.2.3.2 | | entation Identifying Information | |
| 4.2.3.3 | | on Initiation Policy | |
| 4.2.3.3 | | – Verify as SCU | |
| | 4.2.3.3.1.1 | Description and Sequencing of Activities | |
| | 4.2.3.3.1.2 | Proposed Presentation Contexts | |
| | 4.2.3.3.1.3 | SOP Specific Conformance for Verification | 30 |
| 4.2.3.4 | Associatio | on Acceptance Policy | |
| 4.2.3.4 | | – Verification as SCP | |
| | | Description and Sequencing of Activities | |
| | 4.2.3.4.1.2 | Accepted Presentation Contexts | 30 |
| | 4.2.3.4.1.3 | SOP Specific Conformance for Verification | 30 |
| 4.3 | PHYSICAL NE | TWORK INTERFACES | 31 |
| 4.3.1 | | Communication Stacks | 31 |
| 4.3.1.1 | | ack | |
| 4.3.2 | | work Interface | |
| 4.3.3 | | rotocols | |
| 4.3.4 4.4 | | /6 Support ION | |
| 4.4 | | sentation Address Mapping | |
| 4.4.1.1 | | Title | |
| 4.4.1.2 | Remote A | E Title/Presentation Address Mapping | |
| 4.4.1.2 | | W | |
| | | iE | |
| | | HARACTER SETS | |
| | | | |
| | | DINSTANCES | |
| 8.1 8.1.1 | | ultiframe Image IOD | |
| 8.1.1 8.1.2 | | Capture IOD | |
| 8.1.3 | | odules | |
| 8.1.4 | | ame Image Modules | |
| 8.2 | USED FIELDS | IN RECEIVED IOD BY APPLICATION | 46 |
| 8.3 | | IAPPING | |
| 8.4 | | | |
| 8.5 | EXTENSIONS | / SPECIALIZATIONS / PRIVATIZATIONS | 48 |

3 INTRODUCTION

3.1 AUDIENCE

This document is intended for hospital staff, health care system integrators, software designers or implementers. It is assumed that the reader has a working understanding of DICOM.

3.2 REMARKS

DICOM, by itself, does not guarantee interoperability. However, the Conformance Statement facilitates a firstlevel validation for interoperability between different applications supporting the same DICOM functionality.

This Conformance Statement is not intended to replace validation with other DICOM equipment to ensure proper exchange of information intended.

The scope of this Conformance Statement is to facilitate communication between the Philips Healthcare Lumify 1.8.x ultrasound systems and other vendors' Medical equipment. The Conformance Statement should be read and understood in conjunction with the DICOM Standard [DICOM]. However, by itself it is not guaranteed to ensure the desired interoperability and successful interconnectivity.

The user should be aware of the following important issues:

- The comparison of different conformance statements is the first step towards assessing interconnectivity between Philips Healthcare and non - Philips Healthcare equipment.
- Test procedures should be defined to validate the desired level of connectivity.

— The DICOM standard will evolve to meet the users' future requirements. Philips Healthcare is actively involved in developing the standard further and therefore reserves the right to make changes to its products or to discontinue its delivery.

3.3 Important Note to the Reader Interoperability

Interoperability refers to the ability of application functions, distributed over two or more systems, to work successfully together. The integration of medical devices into an IT environment may require application functions that are not specified within the scope of DICOM. Consequently, using only the information provided by this Conformance Statement does not guarantee interoperability of Philips equipment with non-Philips equipment. It is the user's responsibility to analyze thoroughly the application requirements and to specify a solution that integrates Philips equipment with non-Philips equipment.

Validation

Philips equipment has been carefully tested to assure that the actual implementation of the DICOM interface corresponds with this Conformance Statement. Where Philips equipment is linked to non-Philips equipment, the first step is to compare the relevant Conformance Statements. If the Conformance Statements indicate that successful information exchange should be possible, additional validation tests will be necessary to ensure the functionality, performance, accuracy and stability of image and image related data. It is the responsibility of the user (or user's agent) to specify the appropriate test suite and to carry out the additional validation tests.

New versions of the DICOM Standard

The DICOM Standard will evolve in future to meet the user's growing requirements and to incorporate new features and technologies. Philips is actively involved in this evolution and plans to adapt its equipment to future versions of the DICOM Standard. In order to do so, Philips reserves the right to make changes to its products or to discontinue its delivery. The user should ensure that any non-Philips provider linking to Philips equipment also adapts to future versions of the DICOM Standard. If not, the incorporation of DICOM

enhancements into Philips equipment may lead to loss of connectivity (in case of networking) and incompatibility.

3.4 DEFINITIONS, TERMS AND ABBREVIATIONS

Definitions, terms and abbreviations used in this document are defined within the different parts of the DICOM standard.

Abbreviations and terms are as follows:

| AE | DICOM Application Entity |
|-------|--|
| AET | Application Entity Title |
| DICOM | Digital Imaging and Communications in Medicine |
| IOD | (DICOM) Information Object Definition |
| ISO | International Standard Organization |
| MWL | Modality Worklist |
| R | Required Key Attribute for Modality Worklist Query Matching |
| 0 | Optional Key Attribute for Modality Worklist Query Matching |
| PDU | DICOM Protocol Data Unit |
| PDE | Patient Data Entry |
| SCP | DICOM Service Class Provider (DICOM server) |
| SCU | DICOM Service Class User (DICOM client) |
| SOP | DICOM Service-Object Pair |
| U | Unique Key Attribute for Modality Worklist Query Matching, or Optional Attribute |
| US | Ultrasound |

3.5 REFERENCES

DICOM] Digital Imaging and Communications in Medicine, Parts 1 - 20 (NEMA PS 3.1- PS 3.20), National Electrical Manufacturers Association (NEMA)

Publication Sales 1300 N. 17th Street, Suite 1752 Rosslyn, Virginia. 22209, United States of America Internet: http://medical.nema.org/

Note that at any point in time the official standard consists of the most recent yearly edition of the base standard plus all the supplements and correction items that have been approved as Final Text.

4 NETWORKING

4.1 IMPLEMENTATION MODEL

4.1.1 Application Data Flow

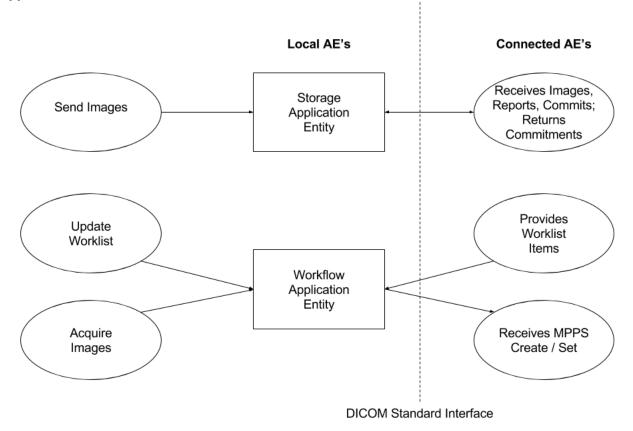


Figure 1 APPLICATION DATA FLOW DIAGRAM

The **Storage Application Entity** sends Images to a single remote AE. Acquisition of images is associated with the local real-world activity "Save Image" for single frame and "Save Loop" for loops or clips. Sending of images may occur automatically when configured to do so, either "as images are acquired" or "upon exam completion." The system can also be configured to automatically end and send an exam after a specified exam duration. In addition, exam data may be sent manually upon request of the user. If configured to send "as images are acquired", images are transferred immediately after acquisition and reports are transferred at the end of the exam. If configured for send "upon exam completion", images report images are transferred when the exam is ended.

The **Workflow Application Entity** receives Modality Worklist (MWL) information from and sends Modality Performed Procedure Step (MPPS) information to remote AEs. It is associated with the local real-world activities "Query Worklist" and "Acquire Images". When the "Update Worklist" local real-world activity is performed, the Workflow Application Entity queries a remote AE for worklist items and provides the set of worklist items matching the query request. "Update Worklist" is performed as a result of an operator request. "Patient Search" is manually initiated.

4.1.2 Functional Definition of AEs

4.1.2.1 Functional Definition of Storage Application Entity

A Network Store queue with associated network destination will activate the Storage AE. An association request is sent to the destination AE and upon successful negotiation of a Presentation Context the image transfer is started. If the association cannot be opened, the related queue's Status is set to "Stopped" as displayed in the Export Queue. The user may select

"Retry Job" to attempt re-send. After the automatic retries have failed, the job is set to "Aborted." The user may "Delete Job" and re-send manually. Deleting a job does not remove the data, as it is still present on the system. Only the request to transfer the data is removed. Once any communication issues have been resolved, "Retry Job" may be selected or if the jobs were deleted, they may be queued again from the Review directory.

4.1.2.2 Functional Definition of Workflow Application Entity

"Query MWL" attempts to download a Modality Worklist from a Modality Worklist server with studies matching the search criteria by sending a C-Find Request containing user-definable Query parameters. Query parameters are stored in the "Setup MWL Server" Dialog.

Note: Either Broad Worklist Query or Patient Based Query can be configured at a time.

Settings that may be customized are:

- Start Date (Today, within 1 day, within 7 days, within 30 days)
- o AE Title (This system, Any or Another specific)
- Modality (Ultrasound or All Modalities)
- Perform Patient Based Queries (Allows user to enter Patient Name, Patient ID (MRN), Accession Number and/or Requested Procedure ID to be queried.

When the Workflow AE establishes an association to a remote AE, a MWL C-Find-Rq message is sent to the MWL server. The server will transfer all matching worklist items via the open association. The results of a successful Worklist Update will overwrite the data in the Worklist display.

There is no queue management for Modality Worklist; Modality Worklist queries only occur on demand.

Modality Performed Procedure Steps are created and updated with the following real-world events:

- MPPS N-Create, Status = IN PROGRESS:
 - Acquisition of images will result in automated creation of an MPPS Instance managed by a remote AE.
- MPPS N-Set, Status = COMPLETE
 - Completion of the MPPS is performed as the result of an operator action of ending the exam.
- MPPS N-Set, Status = DISCONTINUED
 - "Cancel Exam" causes the "Discontinued" status to be sent.

4.1.3 Sequencing of Real-World Activities

The following sequence diagrams illustrate the order of network operations during a number of imaging scenarios. If Modality Worklist is not being used, the user enters patient identification manually at the start of exam and the Query/Retrieve Worklist steps do not occur. Figures 2 and 3 illustrate exam acquisition with send "as images are acquired" or "upon exam completion." Respectively.

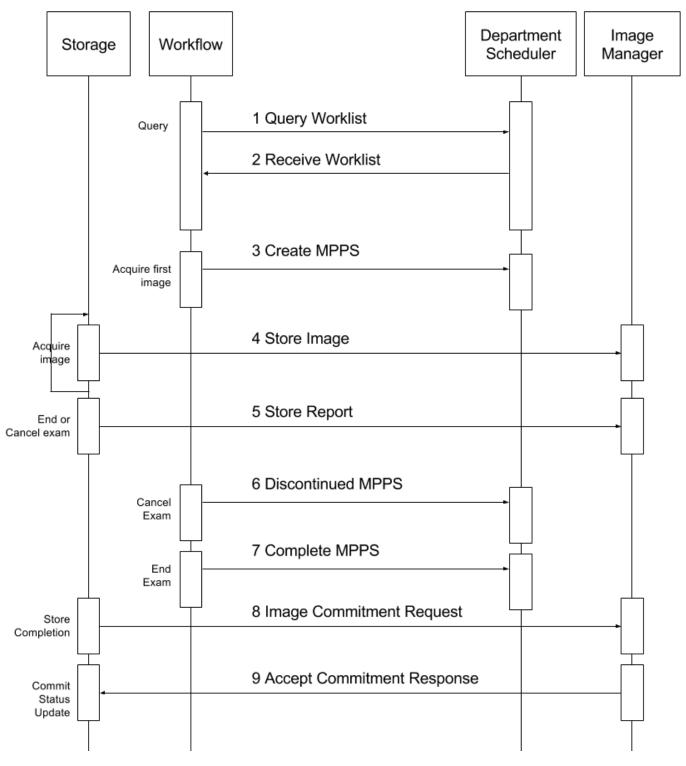


Figure 2 Sequencing Constraints – Configured to Send as Images are Acquired

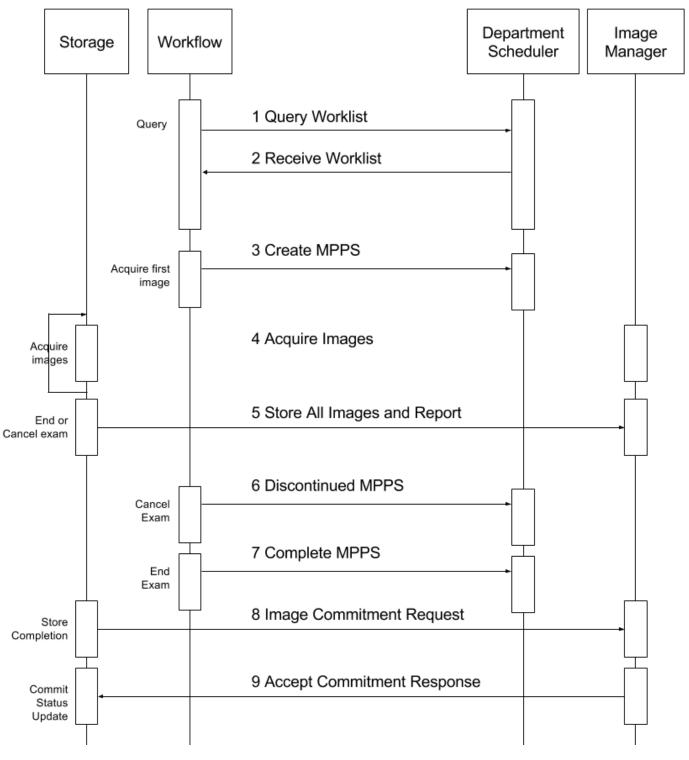


Figure 3 Sequencing Constraints – Configured to Send upon exam completion

Note: Lumify does not export images if "Cancel Exam" (resulting in step 6 "Discontinued MPPS") is selected and "Store at End of Exam" is configured. Images acquired during a cancelled exam are stored in the database and may be manually exported.

4.2 AE SPECIFICATIONS

4.2.1 Storage Application Entity Specification

4.2.1.1 SOP Classes

Table 1 SOP CLASSES FOR AE STORAGE

| SOP Class Name | SOP Class UID | SCU | SCP |
|---------------------------------|-----------------------------|-----|-----|
| US Image Storage | 1.2.840.10008.5.1.4.1.1.6.1 | Yes | No |
| US Multiframe Image Storage | 1.2.840.10008.5.1.4.1.1.3.1 | Yes | No |
| Secondary Capture Image Storage | 1.2.840.10008.5.1.4.1.1.7 | Yes | No |

4.2.1.2 Association Establishment Policy

4.2.1.2.1 General

The DICOM standard application context name for DICOM 3.0 is always proposed:

| Table 2 | |
|---|---|
| DICOM APPLICATION CONTEXT FOR AE STORAG | Ε |

| Application Context Name | 1.2.840.10008.3.1.1.1 |
|--------------------------|-----------------------|
|--------------------------|-----------------------|

4.2.1.2.2 Number of Associations

Lumify 1.8.x initiates one Association at a time for each destination to which a transfer request is being processed in the active job queue list.

| TABL Number of Associations | |
|---|---|
| Maximum number of simultaneous Associations | 1 |

4.2.1.2.3 Asynchronous Nature

Lumify 1.8.x does not support asynchronous communication (multiple outstanding transactions over a single Association).

| TABL | E 4 |
|---|----------------------|
| Asynchronous Nature as | a SCU for AE Storage |
| Maximum number of outstanding asynchronous transactions | 1 |

4.2.1.2.4 Implementation Identifying Information

The implementation information for this Application Entity is:

| DICOM Implementation Class and Version for AE Storage | | |
|---|---------------------------|--|
| Implementation Class UID | 1.3.46.670589.14.8100.180 | |
| Implementation Version Name | LUMIFY_1.8 | |

TABLE 5

4.2.1.3 Association Initiation Policy

4.2.1.3.1 Activity – Store Images and Loops

4.2.1.3.1.1 Description and Sequencing of Activities

Images may be sent from the selected studies from the Review directory. Each image is sent in its own association that is opened and closed. Additional images acquired during the exam will be sent using subsequent associations.

If the C-STORE response from the remote application contains a status other than Success or Warning, the association is retried until switched to a failed state.

If a device is configured for Storage Commitment service, the Storage AE will transmit a single Storage Commitment N-ACTION request for images and, if present, the report images. The Storage AE can only receive an N-EVENT-REPORT request in a separate subsequent association initiated by the SCP. It cannot receive N-EVENT-REPORT request messages on the same association as the N-ACTION request.

The sequence of interactions between the Storage AE and an Image Manager is illustrated in Figure 4 for the "Store" configuration option "After Each Print/Acquire". If the "At End Exam" configuration option is selected, no C-STORE is sent at the Acquire Image event and instead all image C-STOREs are sent after end exam.

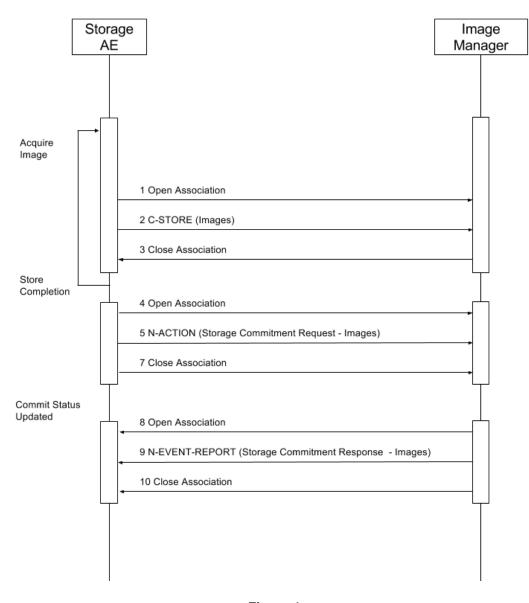


Figure 4 SEQUENCING OF ACTIVITY – SEND IMAGES AS THEY ARE ACQUIRED

4.2.1.3.1.2 Proposed Presentation Contexts

Lumify 1.8.x is capable of proposing the Presentation Contexts shown in the following table:

| PROPOSED PRESENTATION CONTEXTS FOR ACTIVITY SEND IMAGES | | | | | | |
|---|---------------------------------|-------------------------------------|---|------|--------------|--|
| | Presentation Context Table | | | | | |
| Abstract Syntax Transfer Syntax | | | | Ev4 | | |
| Name UID | | Name List | UID List | Role | Ext. Neg. | |
| US Image Storage | 1.2.840.10008.5. 1.4.1.1.6.1 | JPEG Lossy Baseline RLE Lossless | 1.2.840.10008.1.2.4.50 1.2.840.10008.1.2.5 | SCU | None | |
| US Multiframe 1.2.840.10008.5. Image Storage 1.4.1.1.3.1 | | JPEG Lossy Baseline RLE Lossless | 1.2.840.10008.1.2.4.50 1.2.840.10008.1.2.5 | SCU | None | |
| Secondary Capture Image Storage | 1.2.840.10008.5. 1.4.1.1.7 | JPEG Lossy Baseline RLE Lossless | 1.2.840.10008.1.2.4.50 1.2.840.10008.1.2.5 | SCU | None | |

Table 6 PROPOSED PRESENTATION CONTEXTS FOR ACTIVITY SEND IMAGES

4.2.1.3.1.3 SOP Specific Conformance for Image SOP Classes

4.2.1.3.1.3.1 Image Storage SOP Classes

4.2.1.3.1.3.1.1 Storage (C-Store)

All SOP Classes supported by the Storage AE exhibit the same behavior, except where stated, and are described together in this section.

Table 7 describes C-Store response behavior.

Establishing the Association with Default settings

Table 7 STORAGE C-STORE RESPONSE STATUS HANDLING BEHAVIOR

| Service Status | Further Meaning | Error Code | Behavior |
|-------------------|-----------------|-----------------------|---|
| Success | Success | 0000 | The SCP successfully stored the SOP Instance. If all SOP Instances scceed, the job is marked as complete. |
| * | * | Any other status code | The Association is aborted using A-ABORT and the transfer fails. The status is logged. |

During Image Transfer

Table 8 STORAGE C-STORE COMMUNICATION FAILURE BEHAVIOR

| Exception | Behavior |
|--|--|
| Timeout | The Association is aborted using A-ABORT and the transfer fails. The status is logged. |
| Association aborted by the SCP or network layers | The Association is aborted using A-ABORT and the transfer fails. The status is logged. |

The contents of US Image and US Multiframe Storage SOP Instances conform to the DICOM IOD definitions described in Section 8.1.

4.2.1.3.1.3.2 SOP Specific Conformance for Storage Commitment Push Modle SOP Class

4.2.1.3.1.3.2.1 Storage Commitment Notifications (N-ACTION)

The Storage AE will request storage commitment for the configured device. If "Send images as they are acquired" is selected, Storage Commitment is requested automatically by the system immediately after the instance is stored.

Table 9 summarizes the behavior of the Storage AE when receiving response status codes

 Table 9

 STORAGE COMMITMENT N-ACTION RESPONSE STATUS HANDLING BEHAVIOR

| Service Status | Further Meaning | Error Code | Behavior |
|-------------------|-----------------|-----------------------|--|
| Success | Success | 0000 | The SCP successfully stored the SOP Instance. If all SOP Instances succeed, the job is marked as complete. |
| * | * | Any other status code | The Association is aborted using A-ABORT and the transfer fails. The status is logged. |

Table 10 summarizes the behavior of Storage AE during communication failure.

Table 10 STORAGE COMMITMENT N-ACTION COMMUNICATION FAILURE BEHAVIOR

| Exception | Behavior |
|--|--|
| Timeout | The Association is aborted using A-ABORT and the transfer fails. The status is logged. |
| Association aborted by the SCP or network layers | The Association is aborted using A-ABORT and the transfer fails. The status is logged. |

The Storage AE will request storage commitment using the attributes described in the following table.

 Table 11

 STORAGE COMMITMENT N-ACTION REQUEST MESSAGE CONTENTS

| Action Type Name | Action Type ID | Attribute | Tag | Requirement Type SCU |
|-----------------------|-------------------|------------------------------|-------------|-------------------------|
| Request 1 | | Transaction UID | (0008,1195) | 1 |
| Storage Commitment | | Referenced SOP Sequence | (0008,1199) | 1 |
| | | >Referenced SOP Class UID | (0008,1150) | 1 |
| | | >Referenced SOP Instance UID | (0008,1155) | 1 |

The N-ACTION request is retried if the N-ACTION has completed successfully but no N-EVENT-RESPONSE received within 96 hours. Further, the NACTION request is retried if N-EVENT-RESPONSE is received with one or more instances that fail commit; in that case, C-STORE requests are also resent for all instances that failed to commit.

4.2.1.4 Association Acceptance Policy

4.2.1.4.1 Activity – Receive Storage Commitment Response

4.2.1.4.1.1 Description and Sequencing of Activities

The Storage AE accepts associations for pending responses to a Storage Commitment Request only using SCP/SCU Role Negotiation of "SCP" explicitly stating that the association is initiated by the SCP to the SCU.

4.2.1.4.1.2 Accepted Presentation Contexts

Table 12 summaraizes the Presentation Contexts that the Storage AE accepts

Table 12 AC<u>CEPTABLE PRESENTATION CONTEXTS FOR ACTIVITY RECEIVE STORAGE COMMITENT</u> RESPONSE

| Presentation Context Table | | | | | |
|-------------------------------------|--------------------------|--|--|------|--------------|
| Abstract Syntax | | Transfer Syntax | | | Fret |
| Name | UID | Name List | UID List | Role | Ext. Neg. |
| Storage Commitment Push Model | 1.2.840.10008.1. 20.1 | Implicit VR Little Endian Explicit VR Little Endian | 1.2.840.10008.1.2 1.2.840.10008.1.2.1 | SCU | None |

4.2.1.4.1.3 SOP Specific Conformance for Storage Commitment Push Model SOP Class

4.2.1.4.1.3.1 Storage Commitment Notifications (N-EVENT-REPORT)

The Storage AE can receive an N-EVENT-REPORT notification received from the SCP via an association requested by the SCP with reverse-role negotiation. Table 13 summarizes the behavior of Storage AE when receiving Event Types within the N-EVENT-REPORT.

 Table 13

 STORAGE COMMITMENT N-EVENT-REPORT BEHAVIOR

| Event Type Name | Event Type ID | Behavior |
|---|---------------|---|
| Storage Commitment Request Successful | 1 | The commit status is set to complete for each object. |
| Storage Commitment Request Complete – Failures Exist | 2 | The commit status remains incomplete. The commit comment for each object is logged. |

The reasons for returning specific status codes in an N-EVENT-REPORT response are summarized in Table 14

Table 14 STORAGE COMMITMENT N-EVENT-REPORT RESPONSE STATUS REASONS

| Service Status | Further Meaning | Error Code | Reasons |
|----------------|--------------------|---------------|--|
| Success | Success | 0000 | The storage commitment result has been successfully received |

4.2.1.4.1.3.2 Storage Commitment Attributes (N-EVENT-REPORT)

Table 15 Lists the attribtues that are supported within the N-EVENT-REPORT

| Event Type Name | Event Type ID | Attribute | Тад | Requirement Type SCU |
|-----------------------|--|------------------------------|-------------|-------------------------|
| Storage Commitment | 1 | Transaction UID | (0008,1195) | None |
| Request | | Referenced SOP Sequence | (0008,1199) | None |
| Successful | | >Referenced SOP Class UID | (0008,1150) | None |
| | | >Referenced SOP Instance UID | (0008,1155) | None |
| Storage | 1 | Transaction UID | (0008,1195) | None |
| Commitment Request | | Referenced SOP Sequence | (0008,1199) | None |
| Successful | | >Referenced SOP Class UID | (0008,1150) | None |
| | >Referenced SOP Instance UI Failed SOP Sequence | >Referenced SOP Instance UID | (0008,1155) | None |
| | | Failed SOP Sequence | (0008,1198) | None |
| | | >Referenced SOP Class UID | (0008,1150) | None |
| | | >Referenced SOP Instance UID | (0008,1155) | None |

 Table 15

 STORAGE COMMITMENT N-EVENT-REPORT MESSAGE CONTENTS

4.2.2 Workflow Application Entity Specification

4.2.2.1 SOP Classes

Lumify 1.8.x provides Standard Conformance to the following SOP Classes:

 Table 16

 SOP CLASSES FOR AE WORKFLOW

| SOP Class Name | SOP Class UID | SCU | SCP |
|-----------------------------------|------------------------|-----|-----|
| MWL Information Model – FIND | 1.2.840.10008.5.1.4.31 | Yes | No |
| Modality Performed Procedure Step | 1.2.840.1008.3.1.2.3.3 | Yes | No |

4.2.2.2 Association Establishment Policy

4.2.2.2.1 General

The DICOM standard application context name for DICOM 3.0 is always proposed:

| Table 17 DICOM APPLICATION CONTEXT | FOR AE WORKFLOW |
|---------------------------------------|-----------------------|
| Application Context Name | 1.2.840.10008.3.1.1.1 |

4.2.2.2.2 Number of Associations

Lumify 1.8.x initiates one Association at a time for a Worklist request.

| Table 18 NUMBER OF ASSOCIATIONS INITIATED FOR AE WORKFLOW | |
|--|--|
| Maximum number of simultaneous Associations 1 | |

4.2.2.2.3 Asynchronous Nature

Lumify 1.8.x does not support asynchronous communication.

| Table 19 | |
|----------------------------|--------------------|
| ASYNCHRONOUS NATURE AS A S | CU FOR AE WORKFLOW |
| | |

Maximum number of outstanding asynchronous transactions 1

4.2.2.2.4 Implementation Identifying Information

The implementation information for this Application Entity is:

| Table 20 |
|--|
| DICOM IMPLEMENTATION CLASS AND VERSION FOR AE WORKFLOW |

| Implementation Class UID | 1.3.46.670589.14.8100.180 |
|-----------------------------|---------------------------|
| Implementation Version Name | LUMIFY_1.8 |

4.2.2.3 Association Initiation Policy

4.2.2.3.1 Activity – Worklist Update

4.2.2.3.1.1 Description and Sequencing of Activities

Worklist queries for Modality (US) or All Modalities may be initiated by the user.

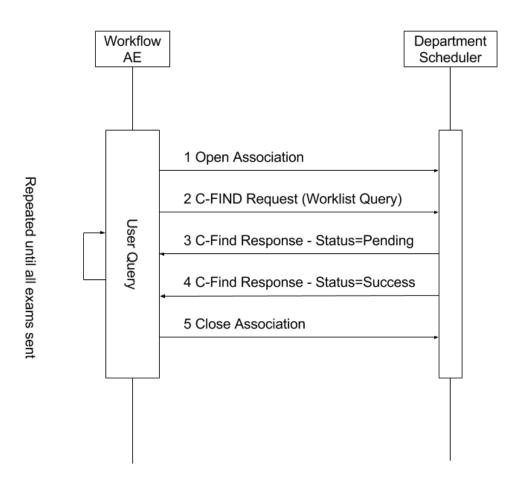


Figure 5 SEQUENCING OF ACTIVITY – WORKLIST UPDATE

A possible sequence of interactions between the Workflow AE and a Departmental Scheduler (e.g. a device such as a RIS or HIS which supports the MWL SOP Class as an SCP) is illustrated in Figure 5:

4.2.2.3.1.2 Proposed Presentation Contexts

Lumify 1.8.x will propose Presentation Contexts as shown in the following table:

| PF | ROPOSED PRESEN | TATION CONTEXTS FOR | ACTIVITY WORKLIS | r upda | TE |
|--|----------------------------|---|---|-----------|------|
| | Pre | sentation Context Table | | | |
| Abstract Syntax | | Transfer Syntax | | | |
| Name | UID | Name List | UID List | Role Neg. | |
| Modality Worklist Information Model – FIND | 1.2.840.10008.5.1 .4.31 | Explicit VR Little Endian* Implicit VR Little Endian Explicit VR Big Endian | 1.2.840.10008.1.2.1 1.2.840.10008.1.2 1.2.840.10008.1.2.2 | SCU | None |

 Table 21

 PROPOSED PRESENTATION CONTEXTS FOR ACTIVITY WORKLIST UPDATE

*Note: If the worklist server accepts Explicit VR Little Endian and Implicit VR Little Endian then Lumify 1.8.x will use Explicit VR Little Endian Transfer Syntax.

4.2.2.3.1.3 SOP Specific Conformance for Modality Worklist

Table 22 summarizes the behavior of Lumify 1.8.x when encountering status codes in a MWL C-FIND response.

A message "query failed" will appear on the user interface if Lumify 1.8.x receives any other SCP response status than "Success" or "Pending."

| Service Status | Further Meaning | Error Code | Behavior |
|-------------------|---|------------------------|---|
| Success | Matching is complete | 0000 | The system replaced the worklist from the response. |
| Refused | Out of Resources | A700 | The Association is aborted using A-ABORT. The worklist is not replaced. |
| Failed | Identifier does not match SOP Class | A900 | Same as "Refused" above. |
| Failed | Unable to Process | C000 – CFFF | Same as "Refused" above. |
| Cancel | Matching terminated due to Cancel request | FE00 | The user is notified that a partial list was retrieved. The retrieved items can be displayed by user request. |
| Pending | Matches are continuing | FF00 | Continue. |
| Pending | Matches are continuing – Warning that one or more Optional Keys were not supported | FF01 | Continue. |
| * | * | Any other status code. | Same as "Refused" above. |

 Table 22

 MODALITY WORKLIST C-FIND RESPONSE STATUS HANDLING BEHAVIOR

Table 23 summarizes the behavior of Lumify 1.8.x during communication failure.

Table 23 MODALITY WORKLIST COMMUNICATION FAILURE BEHAVIOR

| Exception | Behavior |
|--|--|
| Timeout | Same as Service Status "Refused" in the table above. |
| Association aborted by the SCP or network layers | Same as Service Status "Refused" in the table above. |

Table 24 describes the Lumify 1.8.x Worklist Matching Keys and requested attributes. Unexpected attributes returned in a C-FIND response are ignored.

Non-matching responses returned by the SCP due to unsupported optional matching keys are ignored.

| Table 24 |
|------------------------|
| WORKLIST MATCHING KEYS |

| Module Name | | VR | м | R | D | IOD |
|--|--|--|----------------|--|------------------|---------------------------------|
| Attribute Name | Тад | VK | IVI | к | U | |
| Scheduled Procedure Step Scheduled Procedure Step Sequence > Scheduled Station AE Title > Scheduled Procedure Step Start Date > Scheduled Procedure Step Start Time > Modality > Scheduled Performing Physician's Name ¹ > Scheduled Procedure Step Description ² > Scheduled Protocol Code Sequence ³ > Scheduled Procedure Step ID | (0040,0100) (0040,0001) (0040,0002) (0040,0003) (008,0060) (0040,0006) (0040,0007) (0040,0008) (0040,0009) | SQ AE DA TM CS PN LO SQ SH | S S, R S | x x x x x x x x x x x x | x x x x | x x x x x |
| Requested Procedure Requested Procedure ID Reason for the Requested Procedure ⁴ Requested Procedure Description ⁵ Study Instance UID Referenced Study Sequence Requested Procedure Code Sequence Names of Intended Recipients of Results | (0040,1001) (0040,1002) (0032,1060) (0020,000D) (0008,1110) (0032,1064) (0040,1010) | SH LO LO UI SQ SQ PN | S | x x x x x x x x x | x x x | x x x x |
| Imaging Service Request Accession Number Requesting Physician Referring Physician's Name ⁶ Reason for the Imaging Service Request ⁷ | (0008,0050) (0032,1032) (0008,0090) (0040,2001) | SH PN PN LO | S | x x x x x | x x | x x |
| Patient Identification Patient's Name Patient ID Other Patient IDs | (0010,0010) (0010,0020) (0010,1000) | PN LO LO | S, * S, * | x x x | x x | x x x |
| Patient Demographic Patient's Birth Date Patient's Sex Patient Size Ethnic Group Patient's Weight Patient Comments | (0010,0030) (0010,0040) (0010,1020) (0010,2160) (0010,1030) (0010,4000) | DA CS DS SH DS LT | | X X X X X X X | x x | x x x x x x x |
| Patient Medical Medical Alerts Additional Patient's History Pregnancy Status | (0010,2000) (0010,21B0) (0010,21C0) | LO LT US | | x x x | | x x x |

* = Wildcard matching

The above table should be read as follows:

| Module Name: | The name of the associated module for supported worklist attributes. |
|-----------------|--|
| Attribute Name: | Attributes supported to build a Lumify 1.8.x Worklist Request Identifier. |
| Tag: | DICOM tag for this attribute. |
| VR: | DICOM VR for this attribute. |
| M: | Matching keys for Worklist Update. An "S" indicates that Lumify 1.8.x supplies an attribute value for Single Value Matching, "R" indicates a Range Value and "*" is for Wildcard matching. See section 4.4.1.2.1 for setup location. |

- R: Return keys. An "x" indicates that Lumify 1.8.x supplies this attribute as a Return Key with zero length for Universal Matching.
- D: Displayed keys. An "x" indicates that this worklist attribute is displayed to the user in the Patient Data Entry screen or Worklist Directory.
- IOD: An "x" indicates that this Worklist attribute's data is included into applicable Image Object Instances created during performance of the related Procedure Step.

Notes:

- 1 Scheduled Performing Physician's Name sets the "Performed by" field in Patient Data Entry Screen.
- 2 Scheduled Procedure Step Description may be used to set "Study Description" field in the Patient Selection screen and is mapped to "Study Description" in images. It is the 2nd option for "Study Description" in Patient Data Entry Screen and images.
- 3 Scheduled Protocol Code Sequence: Code Meaning may be used to set "Study Description" field in the Patient Selection screen and is mapped to "Study Description" in images. It is the 3rd option for "Study Description" in Patient Data Entry Screen and images.
- 4 Reason for the Requested Procedure may be used to set "Study Description" field in the Patient Selection screen and is mapped to "Study Description" in images. It is the 4th option for "Study Description" in Patient Data Entry Screen and images. It is also the 1st option for "Indication" in the Patient Data Entry Screen.
- 5 Requested Procedure Description may be used to set "Study Description" field in the Patient Selection screen and is mapped to "Study Description" in images. It is the 1st option for "Study Description" in Patient Data Entry Screen and images.
- 6 Sets the "Referring Physician" in Patient Data Entry screens.
- 7 Reason for the Imaging Service Request may be used to set "Study Description" field in the Patient Selection screen and is mapped to "Study Description" in images. It is the 5th option for "Study Description" in Patient Data Entry Screen and images. It is also the 2nd option for "Indication" in the Patient Data Entry Screen.

4.2.2.3.2 Activity – Acquire Images

4.2.2.3.2.1 Description and Sequencing of Activities

An Association to the configured MPPS SCP system is established immediately after the first image is acquired to send the MPPS N-CREATE message with status of "IN PROGRESS".

The "End Exam" button causes a "COMPLETED" status in the N-SET message. An exam for which an MPPS Instance is sent with a status of "COMPLETED" can no longer be updated.

The "Cancel Exam" button causes a "DISCONTINUED" message. An exam for which an MPPS Instance is sent with a state of "DISCONTINUED" can also no longer be updated.

The system supports creation of "unscheduled cases" by allowing MPPS Instances to be communicated for locally registered Patients.

The system performs a single Performed Procedure Step at a time per Scheduled Procedure Step.

EPIQ/Affiniti will initiate an Association to issue:

- N-CREATE request according to the Create Modality Performed Procedure Step SOP Instance operation
- N-SET request to finalize the contents and state of the MPPS according to the Set Modality Performed Procedure Step Information operation.

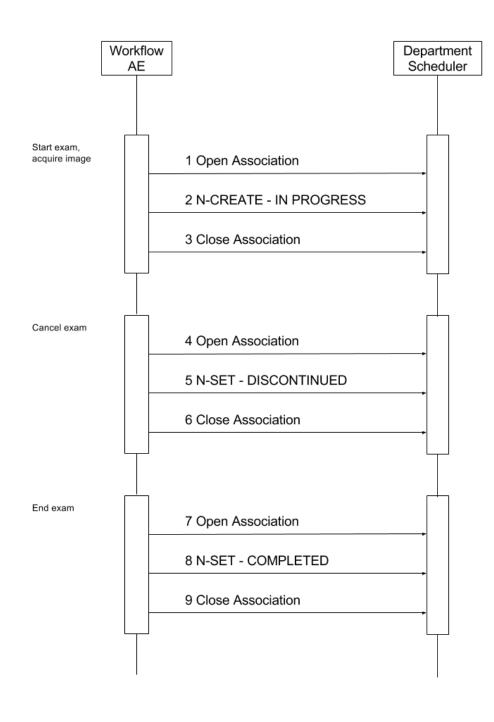


Figure 6 SEQUENCING OF ACTIVITY – ACQUIRE IMAGES

A possible sequence of interactions between the Workflow AE and a Departmental Scheduler (e.g. a device such as a RIS or HIS which supports the MPPS SOP Class as an SCP) is illustrated in Figure 6.

Note: The Cancel and End Exam commands are mutually exclusive. They are both represented here for illustration purposes only. Actual workflow uses one or the other for a given exam.

4.2.2.3.2.2 Proposed Presentation Contexts

Lumify 1.8.x will propose Presentaton Contexts as shown in the following table:

Table 25 PROPOSED PRESENTATION CONTEXTS FOR ACTIVITY WORKLIST UPDATE

| | Pre | sentation Context Table | | | |
|--------------------------------------|-----------------------------|---|--|------|--------------|
| Abstract Syntax | | Transfer Syntax | | | - |
| Name | UID | Name List | UID List | Role | Ext. Neg. |
| Modality Performed Procedure Step | 1.2.840.10008.3.1 .2.3.3 | Explicit VR Little Endian* Implicit VR Little Endian | 1.2.840.10008.1.2.1 1.2.840.10008.1.2 | SCU | None |

*Note: If the worklist server accepts Explicit VR Little Endian and Implicit VR Little Endian then Lumify 1.8.x will use Explicit VR Little Endian Transfer Syntax.

4.2.2.3.2.3 SOP Specific Conformance for MPPS

The following table summarizes the behavior of Lumify 1.8.x when encountering status codes in an MPPS N-CREATE or N-SET response.

 Table 26

 MPPS N-CREATE / N-SET RESPONSE STATUS HANDLING BEHAVIOR

| Service Status | Further Meaning | Error Code | Behavior |
|-------------------|--|------------------------|---|
| Success | Success | 0000 | The SCP has completed the operation successfully. |
| Failure | Processing Failure – Performed Procedure Step Object may no longer be updated | 0110 | The Association is aborted. |
| * | * | Any other status code. | Same as "Failure" above. |

Table 26a MPPS COMUNICATION FAILURE BEHAVIOR

| Exception | Behavior |
|--|--|
| Timeout | Same as Service Status "Refused" in the table above. |
| Association aborted by the SCP or network layers | Same as Service Status "Refused" in the table above. |

Table 27 provides a description of the MPPS N-CREATE and N-SET request identifiers. Empty cells in the N-CREATE and N-SET columns indicate that the attribute is not sent.

| Table 27 |
|---|
| MPPS N-CREATE and N-SET REQUEST IDENTIFIERS |

| Attribute Name | Tag | VR | N-CREATE | N-SET |
|--------------------------------------|-------------|----|---|---|
| Specific Character Set | (0008,0005) | CS | | |
| Modality | (0008,0060) | CS | US | |
| Referenced Patient Sequence | (0008,1120) | SQ | Zero Length | |
| Patient's Name | (0010,0010) | PN | As received from MWL or entered in PDE | |
| Patient ID | (0010,0020) | LO | As received from MWL or entered in PDE | |
| Patient's Birth Date | (0010,0030) | DA | As received from MWL or entered in PDE | |
| Patient's Sex | (0010,0040) | CS | As received from MWL or entered in PDE | |
| Study ID | (0020,0010) | SH | System Generated, starting at 1 for each patient and incrementing for each subsequent study | |
| Performed Station AE Title | (0040,0241) | AE | AE Title from configuration | |
| Performed Station Name | (0040,0242) | SH | AE Title from configuration | |
| Performed Location | (0040,0243) | SH | AE Title from configuration | |
| Performed Procedure Step Start Date | (0040,0244) | DA | Actual Start Date (on close of PDE Screen) | |
| Performed Procedure Step Start Time | (0040,0245) | ТМ | Actual Start Time (on close of PDE Screen) | |
| Procedure Code Sequence | (0008,1032) | SQ | Mapped from Requested Procedure Code Sequence (0032,1064) from MWL, Zero Length for unscheduled study | Mapped from Requested Procedure Code Sequence (0032,1064) from MWL, Zero Length for unscheduled study |
| Performed Procedure Step End Date | (0040,0250) | DA | Zero Length | Actual end date |
| Performed Procedure Step End Time | (0040,0251) | ТМ | Zero Length | Actual end time |
| Performed Procedure Step Status | (0040,0252) | CS | IN PROGRESS | COMPLETED or DISCONTINUED |
| Performed Procedure Step ID | (0040,0253) | SH | Auto generated in the format, <yyyymmddhhmmss></yyyymmddhhmmss> | |
| Performed Procedure Step Description | (0040,0254) | LO | Set from "Study Description" field in PDE, else mapped from Requested Procedure Description in MWL. | Set from "Study Description" field in PDE, else mapped from Requested Procedure Description in MWL. |
| Performed Procedure Type Description | (0040,0255) | LO | Zero Length | |
| Performed Protocol Code Sequence | (0040,0260) | SQ | Zero length, or mapped from MWL Scheduled Protocol Code Sequence (0040,0008) | Same |
| Scheduled Step Attributes Sequence | (0040,0270) | SQ | | |

| Attribute Name | Tag | VR | N-CREATE | N-SET |
|--|-------------|----|--|--|
| >Accession Number | (0008,0050) | SH | From MWL or user PDE input. MWL value may be edited. | |
| >Referenced Study Sequence | (0008,1110) | SQ | One item per item in the MWL Reference Study Sequence. Absent if unscheduled. | |
| >>Referenced SOP Class UID | (0008,1150) | UI | Same value as in of the Reference Study Sequence in the MWL | |
| >>Referenced SOP Instance UID | (0008,1155) | UI | Same value as in of the Reference Study Sequence in the MWL | |
| >Study Instance UID | (0020,000D) | UI | Same value as in MWL attribute or auto generated | |
| >Requested Procedure Description | (0032,1060) | LO | Same value as in MWL attribute if present or Zero Length | |
| >Scheduled Procedure Step Description | (0040,0007) | LO | Same value as in MWL attribute if present or Zero Length | |
| >Scheduled Protocol Code Sequence | (0040,0008) | SQ | Same value as in MWL attribute if present or Zero Length | |
| >Scheduled Procedure Step ID | (0040,0009) | SH | Same value as in MWL attribute if present or Zero Length | |
| >Requested Procedure ID | (0040,1001) | SH | Same value as in MWL attribute if present or Zero Length | |
| Performed Series Sequence | (0040,0340) | SQ | | |
| >Retrieve AE Title | (0008,0054) | AE | Zero Length | Same |
| >Series Description | (0008,103E) | LO | Zero Length | Same |
| >Performing Physician's Name | (0008,1050) | PN | From the "Performed by" field in PDE | Same |
| >Operator's Name | (0008,1070) | PN | From the "Performed by" field in PDE | Same |
| >Referenced Image Sequence | (0008,1140) | SQ | Zero Length | One item per referenced image instance |
| >>Referenced SOP Class UID | (0008,1150) | UI | | SOP Class UID of acquired instance |
| >>Referenced SOP Instance UID | (0008,1155) | UI | | SOP Class UID of acquired instance |
| >Protocol Name | (0008,1030) | LO | "Free Form" | Same |
| >Series Instance UID | (0020,000E) | UI | Auto Generated | Same |
| >Referenced Non-Image Composite SOP Instance Sequence | (0040,0220) | SQ | Zero Length | One item per referenced non-image instance |

| Attribute Name | Тад | VR | N-CREATE | N-SET |
|-------------------------------|-------------|----|----------|------------------------------------|
| >>Referenced SOP Class UID | (0008,1150) | UI | | SOP Class UID of acquired instance |
| >>Referenced SOP Instance UID | (0008,1155) | UI | | SOP Class UID of acquired instance |

4.2.2.4 Association Acceptance Policy

The Workflow Application Entity does not accept Associations

4.2.3 Verification Application Entity specification

4.2.3.1 SOP Class

Lumify 1.8.x provides Standard Conformance to the following SOP Class:

| SOP CLASSES FOR AE VERIFICATION | | | | | |
|--------------------------------------|-------------------|-----|-----|--|--|
| SOP Class Name SOP Class UID SCU SCP | | | | | |
| Verification | 1.2.840.10008.1.1 | Yes | Yes | | |

Table 27

4.2.3.2 Association Establishment Policy

4.2.3.2.1 General

The DICOM standard application context name for DICOM 3.0 is always proposed:

| Table 28 | | | |
|---|-----------------------|--|--|
| DICOM APPLICATION CONTEXT FOR AE VERIFICATION | | | |
| Application Context Name | 1.2.840.10008.3.1.1.1 | | |

4.2.3.2.2 Number of Associations

Lumify 1.8.x initiates one Association at a time for a Verification request.

| Table 29 NUMBER OF ASSOCIATIONS INITIATED FOR AE VERIFICATION | | | |
|--|---|--|--|
| Maximum number of simultaneous Associations | 1 | | |

| Table 30 NUMBER OF ASSOCIATIONS ACCEPTED FOR AE VERIFICATION | | | | | |
|---|---|--|--|--|--|
| Maximum number of simultaneous Associations | 1 | | | | |

Note: There is no enforced limit on the number of incoming associations. However, only associations from the configured Storage Commitment AE will be accepted, effectively reducing the maximum number of incoming associations to one.

4.2.3.2.3

4.2.3.2.4 Asynchronous Nature

Lumify 1.8.x does not support asynchronous communication (multiple outstanding transactions over a single Association).

Table 31 ASYNCHRONOUS NATURE AS A SCU FOR AE VERIFICATION

Maximum number of outstanding asynchronous transactions | 1

4.2.3.2.5 Implementation Identifying Information

The implementation information for this Application Entity is:

| Table 32 DICOM IMPLEMENTATION CLASS AND VI | Table 32 DICOM IMPLEMENTATION CLASS AND VERSION FOR AE VERIFICATION | | | | |
|---|--|--|--|--|--|
| Implementation Class UID | 1.3.46.670589.14.8100.180 | | | | |
| Implementation Version Name | LUMIFY_1.8 | | | | |

4.2.3.3 Association Initiation Policy

4.2.3.3.1 Activity – Verify as SCU

4.2.3.3.1.1 Description and Sequencing of Activities

SCU: The user can verify the existence of a DICOM server on the hospitals network, through a "Test" button on the DICOM Node's Setup Dialog. When the user presses this button, Lumify 1.8.x will initiate the association.

Only one association is established for each verification attempt.

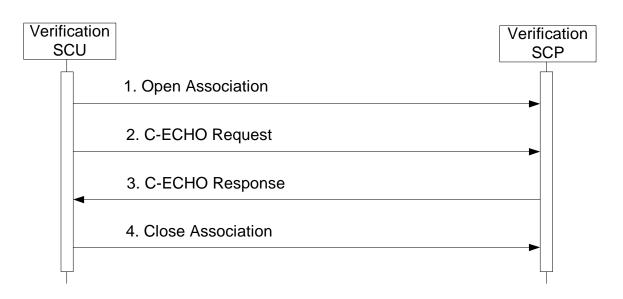


Figure 7 SEQUENCING OF ACTIVITY – ISSUE VERIFY

4.2.3.3.1.2 Proposed Presentation Contexts

| Table 33 |
|---|
| PROPOSED PRESENTATION CONTEXTS FOR ACTIVITY VERIFY AS SCU |

| Presentation Context Table | | | | | | |
|---------------------------------|-------------------|--|---|------|--------------|--|
| Abstract Syntax Transfer Syntax | | | | | F | |
| Name | UID | Name List | UID List | Role | Ext. Neg. | |
| Verification | 1.2.840.10008.1.1 | Implicit VR Little Endian Explicit VR Little Endian Explicit VR Big Endian | 1.2.840.10008.1.2 1.2.840.10008.1.2.1 1.2.840.10008.1.2.2 | SCU | None | |

4.2.3.3.1.3 SOP Specific Conformance for Verification

The following table summarizes the behavior of Lumify 1.8.x when receiving status codes in a C-ECHO response. A message will appear on the user interface if Lumify 1.8.x receives any other SCP response status than "Success."

| Table 34 |
|---|
| VERIFICATION C-ECHO RESPONSE STATUS HANDLING BEHAVIOR |

| Service Status | Further Meaning | Error Code | Behavior |
|-------------------|-------------------|------------------------|---------------------------------------|
| Success | | 0000 | Device Status is set to: Verified |
| Refused | Out of Resources | A700 | Device Status is set to: Not Verified |
| Failed | Unable to Process | C000 – CFFF | Same as "Refused" above. |
| * | * | Any other status code. | Same as "Refused" above. |

4.2.3.4 Association Acceptance Policy

4.2.3.4.1 Activity – Verification as SCP

4.2.3.4.1.1 Description and Sequencing of Activities

SCP: The system listens on the port configured in the Connectivity Profile for Verification requests initiated by other remote devices. The calling device AE must already be configured as the remote Storage Commitment device in the Connectivity Profile or the association is rejected.

4.2.3.4.1.2 Accepted Presentation Contexts

Table 35 PROPOSED PRESENTATION CONTEXTS FOR ACTIVITY VERIFY AS SCP

| Presentation Context Table | | | | | |
|--------------------------------|-----|--|--|------|--------------|
| Abstract Syntax | | Transfer Syntax | | | |
| Name | UID | Name List | UID List | Role | Ext. Neg. |
| Verification 1.2.840.10008.1.1 | | Implicit VR Little Endian Explicit VR Little Endian | 1.2.840.10008.1.2 1.2.840.10008.1.2.1 | SCP | None |

4.2.3.4.1.3 SOP Specific Conformance for Verification

The association request will be rejected if the remote AE is not configured on Lumify 1.8.x.

4.3 PHYSICAL NETWORK INTERFACES

4.3.1 Supported Communication Stacks

4.3.1.1 TCP/IP Stack

The System provides only DICOM V3.0 TCP/IP Network Communication Support as defined in PS 3.8 of the standard.

The TCP/IP Stack, as supported by the underlying Operating System, is the only protocol stack supported.

The system supports Wireless network interface that is available by the device. The system does not control or configure the network interfaces.

4.3.2 Physical Network Interface

The Lumify 1.8.x system supports one network interface at a time. The available network interfaces are determined by the Android device in use.

4.3.3 Additional Protocols

Not Applicable

4.3.4 IPv4 and IPv6 Support

IPv4 and IPv6 addresses are supported.

4.4 CONFIGURATION

Any implementation's DICOM conformance may be dependent upon configuration, which takes place at the time of installation. Issues concerning configuration are addressed in this section.

Lumify uses a concept of "Configuration Profiles" that may be used to group sets of configured devices together. Each profile may contain at least one of a Primary Storage Server, a Storage Commitment Server, a Modality Worklist Server and a Modality Performed Procedure Step server. Other settings are configurable as well, including strategies for automatic export of exam images, and automatic deletion of exams.

4.4.1 AE Title/Presentation Address Mapping

An important installation issue is the translation from AE title to presentation address. How this is to be performed is described here.

4.4.1.1 Local AE Title

| DEVICE AE TITLE CONFIGURATION | | |
|-------------------------------|----------------------------|--|
| Application Entity | AE Title | |
| Storage | <user specified=""></user> | |
| Storage Commitment* | <user specified=""></user> | |
| Worklist | <user specified=""></user> | |
| Performed Procedure Step | <user specified=""></user> | |

Table 36 DEVICE AE TITLE CONFIGURATION

• Note: For Storage Commitment N-Event-Report messages to return to the system, the Android operating system limits the range of available listening ports for Lumify to be above 1023. "104" cannot be assigned to the Lumify.

4.4.1.2 Remote AE Title/Presentation Address Mapping

| REMOTE AE TITLE CONFIGURATION | | |
|-------------------------------|----------------------------|--|
| Application Entity | AE Title | |
| Storage | <user specified=""></user> | |
| Storage Commitment | <user specified=""></user> | |
| Worklist | <user specified=""></user> | |
| Performed Procedure Step | <user specified=""></user> | |

Table 37 REMOTE AE TITLE CONFIGURATION

4.4.1.2.1 Workflow

Setup is used to set the AE Title, Port number and IP Address the remote MWL SCP. Multiple MWL SCPs may be defined, but only a single remote MWL SCP can be used at a time.

"AE Title" may be selected as the system's.

The Start Date defaults to "Today" but may be modified to be "All Dates", or a Date Range that may be 1, 7, or 30 days.

5 MEDIA STORAGE

- Lumify 1.8.x does not support Media Storage.
- Lumify 1.8.x does support saving of images to DICOM file formats, but does not necessarily comply with the DICOM Media Storage model in PS 3.10

6 SUPPORT OF CHARACTER SETS

Lumify 1.8.x supports the following value of Specific Character Set (0008,0005):

ISO_IR 100 (ISO 8859-1:1987 Latin Alphabet No. 1 supplementary set)

7 SECURITY

DICOM security is not implemented on Lumify 1.8.x at this time.

8 ANNEXES

8.1 CREATED IOD INSTANCES

TABLE 39 specifies the attributes of an Ultrasound Image transmitted by the Lumify 1.8.x storage application.

The following tables use a number of abbreviations. The abbreviations used in the "Presence of ..." column are:

| VNAP | Value Not Always Present (attribut | e sent zero length if no value is present) |
|------|------------------------------------|--|
|------|------------------------------------|--|

- ANAP Attribute Not Always Present
- ALWAYS Always Present

EMPTY Attribute is sent without a value

The abbreviations used in the "Source" column:

| MWL | the attribute value source Modality Worklist |
|--------|--|
| | Unless otherwise noted, values returned from worklist may be overridden by User input. |
| USER | the attribute value source is from User input |
| AUTO | the attribute value is generated automatically |
| CONFIG | the attribute value source is a configurable parameter |

8.1.1 US or US Multiframe Image IOD

| | IOD OF CREATED US OR US MULTIFRAME SOP INSTANCES | | | |
|-----------|--|-----------|---------------------|--|
| IE | Module | Reference | Presence of Module | |
| Patient | Patient | TABLE 41 | ALWAYS | |
| Study | General Study | TABLE 42 | ALWAYS | |
| | Patient Study | TABLE 43 | ALWAYS | |
| Series | General Series | TABLE 45 | ALWAYS | |
| Equipment | General Equipment | TABLE 46 | ALWAYS | |
| Image | General Image | TABLE 47 | ALWAYS | |
| | Image Pixel | TABLE 48 | ALWAYS | |
| | Cine | TABLE 49 | Only if Multi-frame | |
| | Multi-frame | TABLE 50 | Only if Multi-frame | |
| | US Region Calibration | TABLE 51 | ANAP* | |
| | US Image | TABLE 52 | ALWAYS | |
| | SOP Common | TABLE 53 | ALWAYS | |

Table 38 IOD OF CREATED US OR US MULTIFRAME SOP INSTANCES

* the US Region Calibration module is not present in US Multiframe images where a calibration change occurs, i.e. the loop contained a depth or zoom change.

8.1.2 Secondary Capture IOD

| IE | Module | Reference | Presence of Module |
|-----------|----------------|-----------|---|
| Patient | Patient | TABLE 41 | ALWAYS |
| Study | General Study | TABLE 42 | ALWAYS |
| Study | Patient Study | TABLE 43 | ALWAYS |
| Series | General Series | TABLE 45 | ALWAYS |
| Equipment | SC Equipment | Table 56 | ALWAYS |
| | General Image | Table 54 | ALWAYS |
| | Image Pixel | Table 55 | ALWAYS |
| Image | SC Image | N.A. | All attributes are optional and are not present |
| | SOP Common | Table 57 | ALWAYS |

Table 39 IOD OF CREATED SECONDARY CAPTURE SOP INSTANCES

8.1.3 Common Modules

| Table 40 |
|---|
| PATIENT MODULE OF CREATED SOP INSTANCES |

| Attribute Name | Тад | VR | Value | Presence of Value | Source |
|----------------------|-------------|----|---|----------------------|-----------------------|
| Patient's Name | (0010,0010) | PN | Same attribute of MWL or PDE input | ALWAYS | MWL/ USER/ AUTO |
| Patient ID | (0010,0020) | LO | From MWL, user input or system generated. | ALWAYS | MWL/ USER/ AUTO |
| Patient's Birth Date | (0010,0030) | DA | Same attribute of MWL or PDE input | VNAP | MWL/ USER |
| Patient's Sex | (0010,0040) | CS | Same attribute of MWL | ANAP | MWL/ USER |
| Other Patient IDs | (0010,1000) | LO | Same attribute of MWL | ANAP | MWL |

| Table 41 |
|---|
| GENERAL STUDY MODULE OF CREATED SOP INSTANCES |

| Attribute Name | Tag | VR | Value | Presence of Value | Source |
|--------------------|-------------|----|--|----------------------|--------------|
| Study Instance UID | (0020,000D) | UI | Same value as in MWL or auto generated | ALWAYS | MWL/ AUTO |
| Study Date | (0008,0020) | DA | Study's Start Date (0040,0244). | ALWAYS | AUTO |

| Attribute Name | Тад | VR | Value | Presence of Value | Source |
|---------------------------------|-------------|----|---|----------------------|--------------|
| Study Time | (0008,0030) | ТМ | Study's Start Time (0040,0245). | ALWAYS | AUTO |
| Referring Physician's Name | (0008,0090) | PN | User Input from Patient ID screen. From MWL, sent as "Last, Prefix First Middle Suffix" in the Last name field. | VNAP | MWL/ USER |
| Study ID | (0020,0010) | SH | MWL Requested Procedure ID (0040,1000) or Auto-generated starting at 1 | ALWAYS | AUTO |
| Accession Number | (0008,0050) | SH | Same attribute of MWL or user PDE input. | VNAP | MWL/ USER |
| Study Description | (0008,1030) | LO | 'Study Description' in PDE or, can be obtained from the MWL Server. The string used will be the first non-empty string from the following list: Requested Procedure description tag (0032,1060), Scheduled Procedure Step description tag (0040,0007) Scheduled Procedure Step, "Code Meaning" tag (0008,0104) Reason for the requested procedure tag (0040,1002) Reason for imaging service request tag (0040,2001) | ANAP | MWL/ USER |
| Physician(s) of Record | (0008,1048) | PN | Mapped from Names of Intended Recipients of Results (0040,1010) from MWL or user PDE input. | VNAP | MWL/ USER |
| Referenced Study Sequence | (0008,1110) | SQ | One item per item in the MWL Referenced Study Sequence. | ANAP | MWL |
| >Referenced SOP Class UID | (0008,1150) | UI | Same value as in of the Referenced Study Sequence in the MWL | VNAP | MWL |
| >Referenced SOP Instance UID | (0008,1155) | UI | Same value as in of the Referenced Study Sequence in the MWL | VNAP | MWL |
| Procedure Code Sequence | (0008,1032) | SQ | MWL Requested Procedure Code Sequence (0032,1064) Absent if unscheduled. | ANAP | MWL |
| >Code Value | (0008,0100) | SH | Same value as MWL attribute | VNAP | MWL |
| >Coding Scheme Designator | (0008,0102) | SH | Same value as MWL attribute | VNAP | MWL |
| >Coding Scheme Version | (0008,0103) | SH | Same value as MWL attribute | VNAP | MWL |
| >Code Meaning | (0008,0104) | LO | Same value as MWL attribute | VNAP | MWL |

 Table 42

 PATIENT STUDY MODULE OF CREATED SOP INSTANCES

| | | - | | | |
|------------------------------------|-------------|----|------------------------------|----------------------|--------|
| Attribute Name | Тад | VR | Value | Presence of Value | Source |
| Admitting Diagnosis Description | (0008,1080) | LO | Same value as MWL attribute. | ANAP | MWL |
| Patient Size | (0010,1020) | DS | Same value as MWL attribute. | ANAP | MWL |
| Patient's Weight | (0010,1030) | DS | Same value as MWL attribute. | ANAP | MWL |
| Additional Patient's History | (0010,21B0) | LT | Same value as MWL attribute. | ANAP | MWL |

Table 43 PATIENT MEDICAL MODULE OF CREATED SOP INSTANCES*

| Attribute Name | Tag | VR | Value | Presence of Value | Source |
|------------------|-------------|----|------------------------------|----------------------|--------|
| Medical Alerts | (0010,2000) | LO | Same value as MWL attribute | ANAP | MWL |
| Pregnancy Status | (0010,21C0) | US | Same value as MWL attribute. | ANAP | MWL |

*Note: These attributes extend the standard US Image and US Multiframe Image IODs

| Table 44 |
|--|
| GENERAL SERIES MODULE OF CREATED IMAGE SOP INSTANCES |

| Attribute Name | Тад | VR | Value | Presence of Value | Source |
|-------------------------------------|-------------|----|---|----------------------|---------------|
| Modality | (0008,0060) | CS | "US" | ALWAYS | AUTO |
| Series Instance UID | (0020,000E) | UI | Auto generated. | ALWAYS | AUTO |
| Series Number | (0020,0011) | IS | A number unique within the Study | ALWAYS | AUTO |
| Series Date | (0008,0021) | DA | Date of first image in series. | ALWAYS | AUTO |
| Performing Physician's Name | (0008,1050) | PN | MWL Scheduled Performing Physician's Name (0040,0006) or PDE input, 'Performed by'. | ANAP | MWL/ USER |
| Series Description | (0008,103E) | LO | User entry in the 'Study Description' field of the Patient ID screen. If the user does not enter a value, this tag is not sent. | ANAP | MWL/ USER |
| Operator's Name | (0008,1070) | PN | MWL Scheduled Performing Physician's Name (0040,0006) or PDE input, 'Performed by'. | ANAP | MWL/ USER |
| Request Attributes Sequence | (0040,0275) | SQ | This sequence will be present only for scheduled study. In case of unscheduled study, this sequence will not be present. | ANAP | MWL |
| >Requested Procedure Description | (0032,1060) | LO | Value from MWL. | ANAP | MWL |
| >Requested Procedure ID | (0040,1001) | SH | Value from MWL. | ANAP | AUTO / MWL |

| Attribute Name | Tag | VR | Value | Presence of Value | Source |
|--|-------------|----|---|----------------------|---------------|
| >Scheduled Procedure Step ID | (0040,0009) | SH | Auto-generated=Study ID or value from MWL. One item. | ANAP | AUTO / MWL |
| >Scheduled Procedure Step Description | (0040,0007) | LO | Same value as MWL attribute. | ANAP | MWL |
| >Scheduled Protocol Code Sequence | (0040,0008) | SQ | Same value as MWL attribute. | ANAP | MWL |
| Performed Procedure Step ID | (0040,0253) | SH | Set as current date and time in the format yyyymmddhhmmss. | ANAP | AUTO |
| Performed Procedure Step Start Date | (0040,0244) | DA | Date on which the Performed Procedure Step started on close of Patient Data Entry Screen | ANAP | AUTO |
| Performed Procedure Step Start Time | (0040,0245) | ТМ | Time on which the Performed Procedure Step started on close of Patient Data Entry Screen | ANAP | AUTO |
| Performed Procedure Step Description | (0040,0254) | LO | Set with the value entered or selected in 'Study Description' field of Patient ID screen. | ANAP | USER / MWL |
| Performed Protocol Code Sequence | (0040,0260) | SQ | Zero length, or mapped from MWL Scheduled Protocol Code Sq (0040,0008) | ANAP | MWL |

| Table 45 |
|---|
| GENERAL EQUIPMENT MODULE OF CREATED SOP INSTANCES |

| Attribute Name | Tag | VR | Value | Presence of Value | Source |
|---------------------------|-------------|----|---|----------------------|--------|
| Manufacturer | (0008,0070) | LO | Philips | ALWAYS | AUTO |
| Station Name | (0008,1010) | SH | The AE Title of Lumify system on which the image is acquired. The user can configure the AE Title of the system through 'Setup'. | VNAP | CONFIG |
| Software Version(s) | (0018,1020) | LO | This is a multi-valued tag which contains the following components: SW Part number, Version number, and SW build date | ALWAYS | AUTO |
| Manufacturer's Model Name | (0008,1090) | LO | Lumify | ALWAYS | AUTO |

| Table 46 |
|--|
| GENERAL IMAGE MODULE OF CREATED US SOP INSTANCES |

| Attribute Name | Тад | VR | Value | Presence of Value | Source |
|----------------------------|-------------|----|--|----------------------|--------|
| Instance Number | (0020,0013) | IS | Generated by device, increments from "1" in each series. Gaps in values may exist if images are deleted on the system prior to export. | ALWAYS | AUTO |
| Patient Orientation | (0020,0020) | CS | The system sends the tag empty | VNAP | AUTO |
| Content Date | (0008,0023) | DA | <yyyymmdd></yyyymmdd> | ALWAYS | AUTO |
| Content Time | (0008,0033) | ТМ | <hhmmss.ffffff></hhmmss.ffffff> | ALWAYS | AUTO |
| Image Type | (0008,0008) | CS | Value is DERIVED\PRIMARY for lossy, and ORIGINAL\PRIMARY for lossless | ALWAYS | CONFIG |
| Acquisition Date | (0008,0022) | DT | The system uses the same value as the Content Date, tag (0008,0023). | ALWAYS | AUTO |
| Acquisition Time | (0008,0032) | тм | The system uses the same value as the Content time, tag (0008,0033). | ALWAYS | AUTO |
| Acquisition Datetime | (0008,002A) | DT | The system generates this as a combination of Acquisition Date and Acquisition Time. The format is yyyymmddhhmmss.ffffff | ALWAYS | AUTO |
| Lossy Image Compression | (0028,2110) | CS | "01" if image is lossy compressed, "00" if not. | ALWAYS | AUTO |

Table 47 IMAGE PIXEL MODULE OF CREATED US OR US MULTIFRAME SOP INSTANCES

| Attribute Name | Tag | VR | Value | Presence of Value | Source |
|-------------------------------|-------------|----|---|----------------------|--------|
| Samples per Pixel | (0028,0002) | US | 3 for RGB 3 for YBR_FULL_422 | ALWAYS | CONFIG |
| Photometric Interpretation | (0028,0004) | CS | RGB YBR_FULL_422 | ALWAYS | CONFIG |
| Rows | (0028,0010) | US | 768 | ALWAYS | CONFIG |
| Columns | (0028,0011) | US | 1024 | ALWAYS | CONFIG |
| Bits Allocated | (0028,0100) | US | 8 bits | ALWAYS | AUTO |
| Bits Stored | (0028,0101) | US | Always the same numbers as Bits Allocated. | ALWAYS | AUTO |
| High Bit | (0028,0102) | US | The High Bit is always (Bits Allocated -1). | ALWAYS | AUTO |
| Pixel Representation | (0028,0103) | US | "0" pixels are Unsigned integers | ALWAYS | AUTO |
| Pixel Data | (7FE0,0010) | ОВ | | ALWAYS | AUTO |
| Planar Configuration | (0028,0006) | US | Zero | ANAP | AUTO |

 Table 48

 CINE MODULE OF CREATED US Multiframe SOP

| Attribute Name | Тад | VR | Value | Presence of Value | Source |
|--------------------------------------|-------------|----|---|----------------------|--------|
| Recommended Display Frame Rate | (0008,2144) | IS | Used for Multiframe | ALWAYS | AUTO |
| Cine Rate | (0018,0040) | IS | Used for Multiframe | ALWAYS | AUTO |
| Effective Series Duration | (0018,0072) | DS | Used for Multiframe | ALWAYS | AUTO |
| Fromo Timo | (0018,1065) | | An array that contains the real time increments (in msec) between frames for a Multi-frame image. | ALWAYS | AUTO |
| Frame Time Vector | | DS | Present if Frame Increment Pointer (0028,0009) points to Frame Time Vector. Is it ever NOT FTV? | | |

Table 49 MULTI-FRAME MODULE OF CREATED US MULTIFRAME SOP INSTANCES

| Attribute Name | Tag | VR | Value | Presence of Value | Source |
|----------------------------|-------------|----|----------------------------------|----------------------|--------|
| Number of Frames | (0028,0008) | IS | # of frames in object | ALWAYS | AUTO |
| Frame Increment Pointer | (0028,0009) | AT | (0018,1065) (Frame Time Vector). | ALWAYS | AUTO |

Table 50

US REGION CALIBRATION MODULE OF CREATED US IMAGE OR US MULTIFRAME IMAGE SOP INSTANCES

| Attribute Name | Тад | VR | Value | Presence of Value | Source |
|--|-------------|----|---|----------------------|--------|
| Sequence of Ultrasound Regions | (0018,6011) | SQ | A sequence is present for each region on the system display | ANAP | AUTO |
| >Region Location Min x ₀ | (0018,6018) | UL | Top Left position of region. | ANAP | AUTO |
| >Region Location Min y ₀ | (0018,601A) | UL | Top Left position of region | ANAP | AUTO |
| >Region Location Max x ₁ | (0018,601C) | UL | Bottom Right position of region | ANAP | AUTO |
| >Region Location Max y ₁ | (0018,601E) | UL | Bottom Right position of region | ANAP | AUTO |
| >Physical Units X Direction | (0018,6024) | US | Enumerated Value. 2D Image = 0003H = CM MMode-= 0004H = SEC | ANAP | AUTO |
| >Physical Units Y Direction | (0018,6026) | US | Enumerated Value. ECG Region = 0000H = None 2D Image = 0003H = CM | ANAP | AUTO |

| Attribute Name | Tag | VR | Value | Presence of Value | Source |
|--------------------------------------|-------------|----|---|----------------------|--------|
| | | | MMode = 0003H = CM | | |
| >Physical Delta X | (0018,602C) | FD | The physical value per pixel increment | ANAP | AUTO |
| >Physical Delta Y | (0018,602E) | FD | The physical value per pixel increment | ANAP | AUTO |
| >Reference Pixel X0 | (0018,6020) | SL | The X pixel value of baseline | ANAP | AUTO |
| >Reference Pixel Y0 | (0018,6022) | SL | The Y pixel value of baseline | ANAP | AUTO |
| >Reference Pixel Physical Value X | (0018,6028) | FD | For each region, the X coordinate of the reference point for measurements within that region. | ANAP | AUTO |
| >Reference Pixel Physical Value Y | (0018,602A) | FD | For each region, the Y coordinate of the reference point for measurements within that region. | ANAP | AUTO |
| >Region Spatial Format | (0018,6012) | US | Enumerated Value. 2D (tissue or flow) = 0001H MMode (tissue or flow) = 0002H | ANAP | AUTO |
| >Region Data Type | (0018,6014) | US | Enumerated Value. Tissue = 0001H | ANAP | AUTO |
| >Region Flags | (0018,6016) | UL | Always set to 3. | ANAP | AUTO |

Table 51

US IMAGE MODULE OF CREATED US IMAGE OR US MULTIFRAME IMAGE SOP INSTANCES

| Attribute Name | Тад | VR | Value | Presence of Value | Source |
|----------------------------------|-------------|----|--|----------------------|--------|
| Samples Per Pixel | (0028,0002) | US | See 'Image Pixel Module' | ALWAYS | AUTO |
| Photometric Interpretation | (0028,0004) | CS | See 'Image Pixel Module' | ALWAYS | CONFIG |
| Bits Allocated | (0028,0100) | US | See 'Image Pixel Module' | ALWAYS | AUTO |
| Bits Stored | (0028,0101) | US | See 'Image Pixel Module' | ALWAYS | AUTO |
| High Bit | (0028,0102) | US | See 'Image Pixel Module' | ALWAYS | AUTO |
| Planar Configuration | (0028,0006) | US | See 'Image Pixel Module' | ANAP | AUTO |
| Pixel Representation | (0028,0103) | US | "0" Pixels are Unsigned integers | ALWAYS | AUTO |
| Frame Increment Pointer | (0028,0009) | AT | (0018,1065) (Frame Time Vector). | ALWAYS | AUTO |
| Image Type | (0008,0008) | CS | See 'General Image Module' | ALWAYS | CONFIG |
| Lossy Image Compression | (0028,2110) | CS | "01" if image is lossy compressed, "00" if not. | ALWAYS | AUTO |
| Ultrasound Color Data Present | (0028,0014) | US | 0 or 1 | ALWAYS | AUTO |

| Attribute Name | Тад | VR | Value | Presence of Value | Source |
|-------------------------|-------------|----|--|----------------------|--------|
| Acquisition Datetime | (0008,002A) | DT | The date and time that the acquisition of data that resulted in this image started. | ALWAYS | AUTO |
| Transducer Data | (0018,5010) | LO | Transducer name. $VM = 3$, the last two fields are written as "UNUSED". | ALWAYS | AUTO |
| Transducer Type | (0018,6031) | LO | SECTOR_PHASED, LINEAR, CURVED LINEAR Only used for 2D images; not used for Doppler- only images (i.e. pencil probes) | ANAP | AUTO |
| Processing Function | (0018,5020) | LO | The factory-defined exam/preset that was active when the image was acquired even if a user-defined preset. | ALWAYS | AUTO |

Table 52 SOP COMMON MODULE OF CREATED US IMAGE OR US MULTIFRAME IMAGE SOP INSTANCES

| Attribute Name | Тад | VR | Value | Presence of Value | Source |
|------------------------------|-------------|----|---|----------------------|--------|
| SOP Class UID | (0008,0016) | UI | 1.2.840.10008.5.1.4.1.1.6.1 for US Image 1.2.840.10008.5.1.4.1.1.3.1 for US Multiframe Image | ALWAYS | AUTO |
| SOP Instance UID | (0008,0018) | UI | Auto Generated | ALWAYS | AUTO |
| Specific Character Set | (0008,0005) | cs | ISO_IR 100 | ALWAYS | AUTO |

Table 53 GENERAL IMAGE MODULE OF CREATED SECONDARY CAPTURE SOP INSTANCES

| Attribute Name | Tag | VR | Value | Presence of Value | Source |
|----------------------------|-------------|----|--|----------------------|--------|
| Instance Number | (0020,0013) | IS | Generated by device, increments from "1" in each series. Gaps in values may exist if images are deleted on the system prior to export. | ALWAYS | AUTO |
| Patient Orientation | (0020,0020) | CS | The system sends the tag empty | VNAP | AUTO |
| Content Date | (0008,0023) | DA | <yyyymmdd></yyyymmdd> | ALWAYS | AUTO |
| Content Time | (0008,0033) | тм | <hhmmss.ffffff></hhmmss.ffffff> | ALWAYS | AUTO |
| Image Type | (0008,0008) | CS | Value is DERIVED\PRIMARY for lossy, and ORIGINAL\PRIMARY for lossless | ALWAYS | CONFIG |
| Acquisition Date | (0008,0022) | DT | The system uses the same value as the Content Date, tag (0008,0023). | ALWAYS | AUTO |
| Acquisition Time | (0008,0032) | тм | The system uses the same value as the Content time, tag (0008,0033). | ALWAYS | AUTO |
| Acquisition Datetime | (0008,002A) | DT | The system generates this as a combination of Acquisition Date and Acquisition Time. The format is yyyymmddhhmmss.ffffff | ALWAYS | AUTO |
| Lossy Image Compression | (0028,2110) | CS | "01" if image is lossy compressed, "00" if not. | ALWAYS | AUTO |

Table 54 IMAGE PIXEL MODULE OF CREATED SECONDARY CAPTURE SOP INSTANCES

| Attribute Name | Tag | VR | Value | Presence of Value | Source |
|-------------------------------|-------------|----|--|----------------------|--------|
| Samples per Pixel | (0028,0002) | US | 3 for RGB 3 for YBR_FULL_422 | ALWAYS | CONFIG |
| Photometric Interpretation | (0028,0004) | CS | RGB YBR_FULL_422 | ALWAYS | CONFIG |
| Rows | (0028,0010) | US | 768 | ALWAYS | CONFIG |
| Columns | (0028,0011) | US | 1024 | ALWAYS | CONFIG |
| Bits Allocated | (0028,0100) | US | RGB Mode:2D B&W,:8 bits2D Color:8 bitsYBR_FULL_422 Mode:2D B&W:8 bits2D Color:8 bits | ALWAYS | AUTO |
| Bits Stored | (0028,0101) | US | Always the same numbers as Bits Allocated. | ALWAYS | AUTO |
| High Bit | (0028,0102) | US | The High Bit is always (Bits Allocated -1). | ALWAYS | AUTO |

| Attribute Name | Tag | VR | Value | Presence of Value | Source |
|-------------------------|-------------|----|----------------------------------|----------------------|--------|
| Pixel Representation | (0028,0103) | US | "0" pixels are Unsigned integers | ALWAYS | AUTO |
| Pixel Data | (7FE0,0010) | OB | | ALWAYS | AUTO |
| Planar Configuration | (0028,0006) | US | Zero (color-by-pixel) | ANAP | AUTO |

Table 55 SC EQUIPMENT MODULE OF CREATED SECONDARY CAPTURE SOP INSTANCES

| Attribute Name | Tag | VR | Value | Presence of Value | Source |
|--------------------|-------------|----|-----------------|----------------------|--------|
| Conversion Type | (0008,0064) | CS | SYN = Synthetic | ALWAYS | AUTO |
| Modality | (0008,0060) | CS | US | ALWAYS | AUTO |

Table 56 SOP COMMON MODULE OF CREATED SECONDARY CAPTURE SOP INSTANCES

| Attribute Name | Tag | VR | Value | Presence of Value | Source |
|---------------------------|-------------|----|---|----------------------|--------|
| SOP Class UID | (0008,0016) | UI | 1.2.840.10008.5.1.4.1.1.7 for Secondary Capture Image | ALWAYS | AUTO |
| SOP Instance UID | (0008,0018) | UI | Auto Generated | ALWAYS | AUTO |
| Specific Character Set | (0008,0005) | CS | ISO_IR 100 | ALWAYS | AUTO |

8.2 USED FIELDS IN RECEIVED IOD BY APPLICATION

Not Applicable

8.3 ATTRIBUTE MAPPING

TABLE 58 summarizes the relationships between attributes received via MWL, stored in acquired images and communicated via MPPS. The format and conventions used in Table 92 are the same as the corresponding table in DICOM Part 4, Annex M.6

| Modality Worklist | Image IOD | MPPS |
|---|---|---|
| Patient's Name | Patient's Name | Patient's Name |
| Patient ID | Patient ID | Patient ID |
| Patient's Birth Date | Patient's Birth Date | Patient's Birth Date |
| Patient's Sex | Patient's Sex | Patient's Sex |
| Patient's Weight | Patient's Weight | |
| Referring Physician's Name | Referring Physician's Name | |
| | | Scheduled Step Attributes Sequence |
| Study Instance UID | Study Instance UID | > Study Instance UID |
| Referenced Study Sequence | Referenced Study Sequence | > Referenced Study Sequence |
| Accession Number | Accession Number | >Accession Number |
| | Request Attributes Sequence | |
| Requested Procedure ID | >Requested Procedure ID | >Requested Procedure ID |
| Requested Procedure Description | >Requested Procedure Description | >Requested Procedure Description |
| Scheduled Procedure Step ID | >Scheduled Procedure Step ID | >Scheduled Procedure Step ID |
| Scheduled Procedure Step Description | >Scheduled Procedure Step Description | >Scheduled Procedure Step Description |
| Scheduled Protocol Code Sequence | >Scheduled Protocol Code Sequence | Scheduled Procedure Step Description |
| | Performed Protocol Code Sequence | Performed Protocol Code Sequence |
| | Study ID – Requested Procedure ID from MWL, else generated | Study ID – Requested Procedure ID from MWL, else generated |
| | Performed Procedure Step ID | Performed Procedure Step ID |
| | Performed Procedure Step Start Date | Performed Procedure Step Start Date |
| | Performed Procedure Step Start Time | Performed Procedure Step Start Time |
| | Performed Procedure Step Description | Performed Procedure Step Description |
| Requested Procedure Code Sequence | Procedure Code Sequence | Procedure Code Sequence |
| | Referenced Performed Procedure Step Sequence | |
| | >Referenced SOP Class UID | SOP Class UID |

 Table 57

 ATTRIBUTE MAPPING BETWEEN MODALITY WORKLIST, IMAGE AND MPPS

| Modality Worklist | Image IOD | MPPS |
|-------------------|------------------------------|------------------|
| | >Referenced SOP Instance UID | SOP Instance UID |

8.4 CONTROLLED TERMINOLOGY

The contents of Requested Procedure Code Sequence (0032,1064) and Scheduled Protocol Code Sequence (0040,0008) supplied in Worklist Items will be mapped to Image IOD attributes as described in TABLE 58.

8.5 EXTENSIONS / SPECIALIZATIONS / PRIVATIZATIONS

Not applicable.

***** End of Document *****